

National Qualifications 2022 MODIFIED

X804/76/11

Art and Design

FRIDAY, 27 MAY 9:00 AM – 10:15 AM

Total marks — 30

Attempt EITHER Section 1 OR Section 2

SECTION 1 — EXPRESSIVE ART STUDIES — 30 marks

Attempt Question 1 and TWO other questions from Section 1.

OR

SECTION 2 — DESIGN STUDIES — 30 marks

Attempt Question 7 and TWO other questions from Section 2.

Write your answers clearly in the answer booklet provided. In the answer booklet you must clearly identify the question number you are attempting.

You may use sketches to illustrate your answers.

Use blue or black ink.

Before leaving the examination room you must give your answer booklet to the Invigilator; if you do not, you may lose all the marks for this paper.





SECTION 1 — EXPRESSIVE ART STUDIES — 30 marks Attempt EITHER Section 1 OR Section 2

Attempt this question if you have chosen Section 1.

- Select one artwork you have studied.
 With reference to this one artwork, explain the:
 - artist's working methods
 - artist's choice of subject matter
 - impact of social, cultural and/or other influences.

Attempt TWO questions from Q2, Q3, Q4, Q5 or Q6 if you have chosen Section 1.




Image for Q2

Still Life of Roses, Fruit and a Bowl of Goldfish (1873) by Milne Ramsay oil on canvas (46 x 77 cm)

- 2. Analyse the following elements of this painting:
 - composition
 - subject matter
 - tone.

You must fully justify each point you make.



Image for Q3

Reflections of Home (2012) by Gene Brown acrylic on canvas (122 x 91 cm)

- 3. Analyse the following elements of this painting:
 - colour
 - pattern
 - viewpoint.

You must fully justify each point you make.

Images for Q4



King and Queen (1952–53) by Henry Moore bronze¹ (164 x 139 x 91 cm) ¹when bronze is placed outside it changes colour over time

- 4. Analyse the following elements of this sculpture:
 - form
 - location
 - subject matter.

You must fully justify each point you make.

10

[Turn over




Image for Q5

River Aire Leeds Canal (1914) by Charles Ginner oil on canvas (74 x 58 cm)

- 5. Analyse the following elements of this painting:
 - colour
 - mood and atmosphere
 - shape.

You must fully justify each point you make.




Image for Q6

Solitaire of Pantomime (c.2010) by Michael Cheval oil on canvas (61 x 91 cm)

- 6. Analyse the following elements of this painting:
 - focal point
 - style
 - symbolism.

You must fully justify each point you make.

10

[Turn over

MARKS

Do NOT attempt this Section if you have attempted Section 1 SECTION 2 — DESIGN STUDIES — 30 MARKS

Attempt this question if you have chosen Section 2.

- Select one design you have studied.
 With reference to this one design, explain the:
 - *designer's use of materials and/or technology*
 - designer's use of **one** visual element from line, tone, colour, texture, shape, form, pattern
 - impact of social, cultural and/or other influences.

Attempt TWO questions from Q8, Q9, Q10, Q11 or Q12 if you have chosen Section 2.



Images for Q8

Heliotrope — environmentally friendly rotating house (1994) by Rolf Disch Materials: solar panels, glass, metal, solar thermal tubing

- 8. Analyse the following elements of this architectural design:
 - construction
 - function
 - target market.

You must fully justify each point you make.





Outfit from the Spring/Summer 2013 Collection by Louise Gray Materials: screen printed silk, nylon and metallic fabrics

- 9. Analyse the following elements of this outfit:
 - colour
 - pattern
 - target market.

You must fully justify each point you make.





Let's Bake Crayola Gingerbread Kit (2016) by Stocks Taylor Benson Ltd printed graphic design for packaging

- **10.** Analyse the following elements of this graphic design:
 - imagery
 - layout
 - typography.

You must fully justify each point you make.

[Turn over

10

Images for Q10

Image for Q11



North Indian bracelet 19th century, unknown designer Materials: gold, diamonds and enamel 9 cm diameter removable pin opening at the top

- 11. Analyse the following elements of this bracelet design:
 - decoration
 - materials
 - wearability.

You must fully justify each point you make.

Images for Q12



Optical — chandelier (2007) by Stuart Haygarth

Materials: 4500 clear spectacle lenses removed from used frames, MDF¹ ceiling platform, micro cable

(diameter — 1.5 m)

¹MDF — a strong dense engineered wood

- **12.** Analyse the following elements of this lighting design:
 - aesthetics
 - materials
 - scale.

You must fully justify each point you make.

10

[END OF QUESTION PAPER]

[BLANK PAGE]

DO NOT WRITE ON THIS PAGE

[BLANK PAGE]

DO NOT WRITE ON THIS PAGE

[BLANK PAGE]

DO NOT WRITE ON THIS PAGE

Acknowledgement of copyright

Section 1 Question 2	Painting, "Still Life of Roses, Fruit and a Bowl of Goldfish" by Milne Ramsay. Public Domain.
Section 1 Question 3	Painting, "Reflections of Home" by Gene Brown.
	SQA has made every effort to trace the owners of copyright of this item and seek permissions. We are happy to discuss permission requirements and incorporate any missing acknowledgement. Please contact question.papers@sqa.org.uk.
Section 1 Question 4	(Photograph on left) Photograph of sculpture of "King and Queen" by Henry Moore. Reproduced by permission of Tate Images. Photo: © Tate.
Section 1 Question 4	(Photograph on right) Photograph by Kevin Mayne of sculpture of "King and Queen." Reproduced by kind permission of Kevin Mayne.
Section 1 Question 5	Painting, "River Aire Leeds Canal" by Charles Ginner. Public Domain.
Section 1 Question 6	Painting, "Solitaire of Pantomime" by Michael Cheval.
	SQA has made every effort to trace the owners of copyright of this item and seek permissions. We are happy to discuss permission requirements and incorporate any missing acknowledgement. Please contact question.papers@sqa.org.uk.
Section 2 Question 8	Five images of "Heliotrope" designed by Rolf Disch, are taken from www.rolfdisch. de. Reproduced by kind permission of Rolf Disch Solar Architektur.
Section 2 Question 9	Image of "Outfit from Spring/Summer 2013 Collection" by Louise Gray.
	SQA has made every effort to trace the owners of copyright of this item and seek permissions. We are happy to discuss permission requirements and incorporate any missing acknowledgement. Please contact question.papers@sqa.org.uk.
Section 2 Question 10	Two images of "Let's Bake Crayola Gingerbread Kit" by Cake Angels.
	SQA has made every effort to trace the owners of copyright of this item and seek permissions. We are happy to discuss permission requirements and incorporate any missing acknowledgement. Please contact question.papers@sqa.org.uk.
Section 2 Question 11	Image of "North Indian Bracelet, 19th Century." Private Collection Photo $\ensuremath{\mathbb{C}}$ Christie's Images/Bridgeman Images.
Section 2 Question 12	Three images of "Optical Chandelier" by Stuart Haygarth are reproduced by permission of Stuart Haygarth.