<b>-</b>	FOR OFFICIAL USE					
_						
	National					
	Qualification				Mar	k
	2021 ASSESS	MENT R	ESO	URCE		

X855/76/01

# **Photography**

Duration — 1 hour		* X 8 5 5 7 6 0 1 *
Fill in these boxes and r	read what is printed below.	
Full name of centre		Town
Forename(s)	Surname	Number of seat
Date of birth		
Day Mont	th Year Scottish	candidate number

Total marks — 30

SECTION 1 — MULTIPLE CHOICE — 10 marks

Attempt ALL questions.

SECTION 2 — ANALYSIS — 20 marks

Attempt BOTH questions.

Write your answers clearly in the spaces provided in this booklet. Additional space for answers is provided at the end of this booklet. If you use this space you must clearly identify the question number you are attempting.

Use blue or black ink.

Before leaving the examination room you must give this booklet to the Invigilator; if you do not, you may lose all the marks for this paper.



# SECTION 1 — MULTIPLE CHOICE — 10 marks Attempt ALL questions

Tick (✓) one box in each question

1.	What are the three settings within the exposure triangle?	1
	EV number, ISO and aperture	
	White balance, shutter speed and EV number	
	Shutter speed, aperture and ISO	
	ISO, shutter speed and white balance	
2.	Which camera setting did the photographer use to achieve the shallow depth of field in this image?	1
	ISO 100	
	f1.4	
	1/800 second	



EV+1

		Mini
3.	Which lighting effect is achie source?	eved by placing a diffuser in front of a light
	Hard	
	Back	
	Rim	
	Soft	
4.	Which image was taken using	g the fastest shutter speed setting?

[Turn over

5. The photographer changed the camera's white balance setting after taking Image 1, which resulted in Image 2.

Image 1



Image 2



	Which v	white balance setting was used in Image 2?	1
		Daylight	
		Cloudy	
		Tungsten	
		Fluorescent	
6.	-	ographer selects landscape pre-set mode on their DSLR camera. statement is correct?	1
		Aperture is closed down	
		Focal length is adjusted	
		Camera shake is eliminated	
		Resolution is increased	

page 04

7. A photographer has prepared an image at 72 dots per inch.

Which output would be the most appropriate for this image?

Magazine cover

Website graphic

A4 photographic print

A1 advertising poster

8. Which focal length did the photographer use to achieve the creative effect in



8 mm
35 mm
70 mm

300 mm

this image?

Which of the following would cause digital noise in an image?

A short focal length

A slow shutter speed

A high ISO

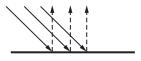
A low resolution

10. Which of the diagrams below correctly illustrates the specular reflection shown in this image?



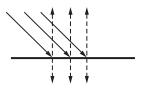
Key → incident light

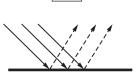
----→ reflected light













# SECTION 2 — ANALYSIS — 20 marks Attempt BOTH questions

Refer to this image on the supplementary sheet when answering question 11.



Smoke and Water (2017) by Gavin Hardcastle

11.	(a)	Identify the specific camera control which the photographer has used in this image to capture the appearance of the water.	
		Explain how the photographer has used this camera control to create this effect.	2
		Camera control	

Explanation \_\_\_\_\_\_



## 11. (continued)

have been used when taking this image.
Explain why the photographer would have chosen to use each piece of equipment.
Equipment 1
Explanation
Equipment 2
Explanation

## 11. (b) (continued)

Equipment 3			
Explanation			
Equipment 4			
Explanation			

[Turn over



page 09

## 11. (continued)

<b>E</b> )	Explain how the photographer has used compositional techniques for visual effect in this image.

11.	(c) (	continued)

Refer to this image on the supplementary sheet when answering question 12.



Among the white umbrellas (2018) by Aung ThuYa

12.	Discuss the <b>technical</b> and <b>creative</b> factors which the photographer would have considered when setting up this shot.



page 12

(continued)		
-		

12.



12.	(continued)					

(continued)			

12.



(continued)		

[END OF QUESTION PAPER]



page 16

DO NOT WRITE IN THIS MARGIN

#### ADDITONAL SPACE FOR ANSWERS

page 17

DO NOT WRITE IN THIS MARGIN

#### **ADDITONAL SPACE FOR ANSWERS**


page 18

[BLANK PAGE]

DO NOT WRITE ON THIS PAGE

page 19

#### [BLANK PAGE]

#### DO NOT WRITE ON THIS PAGE

#### Acknowledgement of copyright

Section 1 Question 2 Jock115/shutterstock.com

Section 1 Question 4 Water drip — Margaret Clavell/shutterstock.com

Woman in Office — Monkey Business Images/shutterstock.com

Shopping Trolley — hxdyl/shutterstock.com Waterfall — James Wheeler/shutterstock.com

Section 1 Question 5 rocco d'errico/shutterstock.com
Section 1 Question 8 Exclusive Dn/shutterstock.com
Section 1 Question 10 Franziska Locher/shutterstock.com

Section 2 Question 11 Image, "Smoke and Water" by Gavin Hardcastle.

Section 2 Question 12 Image, "Among the White Umbrellas" by Aung ThuYa.

SQA has made every effort to trace the owners of copyright of this item and seek permissions. We are happy to discuss permission requirements and incorporate any missing acknowledgement. Please contact question.

papers@sqa.org.uk.



page 20